
2025/06/20 05:25 1/4 A.I. Editor

A.I. Editor

This editor is only available for Fuzzy Al owners. If you are looking for *Random A.I.* instructions **click here**.



Due to an issue with Multithreading and WebGL on Unity, Fuzzy AI is currently not supported on WebGL builds. For more information check out these links:

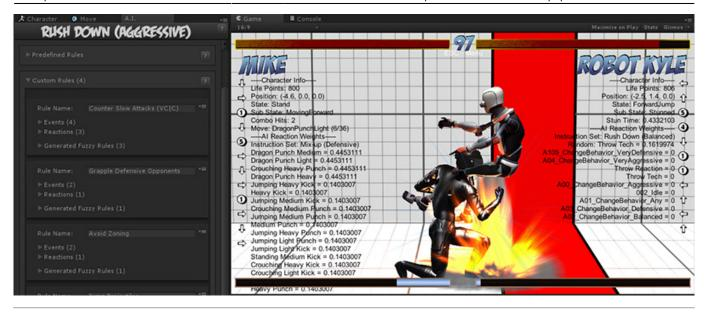
https://forum.unity.com/threads/multithreading-and-webgl.817986/ https://medium.com/medialesson/so-you-want-to-use-multithreading-in-unity-webgl-5953769dd337

Fuzzy Al Rule Generator (or simply Fuzzy Al) is a tool designed to emulate human cognitive thinking. It provides user friendly layouts to design an instruction set that makes the character behave much like a real player would.

This add-on uses Fuzzy Logic to evaluate the information of the scene and calculate the desirability of each given action, translating the Al decisions directly into user input. In other words: the Al doesn't cheat, it uses the same input system used by the player.

Fuzzy Al uses the Al4Unity library (created by David Guitierrez), a port of AForge.Net used to translate the information of the scene into fuzzy values that are then used by the engine to define the character behavior.

Currently Fuzzy Al only works as an extension of UFE, but we hope that soon we can expand it to be used in other projects. Since its **open source** however, those with experience are free to try apply the current state of development into their own ideologies.



Open an existing instruction file or create a new one. For this introduction we will be using several instructions from the folder below. These instructions are already assigned to the demo characters.

Template Location: .\UFE Addons\Fuzzy AI\Templates Inherits from: .\UFE Addons\Fuzzy AI\Runtime\AIInfo.cs

To create a new A.I. instruction file, in the project window click on Create \rightarrow U.F.E. \rightarrow A.I. File.

Instruction files needs to be attached to Character Info → A.I. Instructions.

http://www.ufe3d.com/ Printed on 2025/06/20 05:25

2025/06/20 05:25 3/4 A.I. Editor



Instruction Name: Name of this instruction set.


Show Debug Info: Show the list of reaction weights the AI has to choose from. The higher the weight, the higher is the likability of that reaction.

Sub-content:

- Installation
- Predefined Rules

- Custom Rules
- Definitions
- Advanced Options
- Generated Fuzzy Rules

Related Video Tutorial:



< Back to Universal Fighting Engine - Introduction



From:

http://www.ufe3d.com/ - Universal Fighting Engine

Permanent link:

http://www.ufe3d.com/doku.php/ai:start?rev=1657716071

Last update: 2022/07/13 08:41



http://www.ufe3d.com/ Printed on 2025/06/20 05:25